

# REVIEW AND OUTLOOK ON CHINA RENEWABLE ENERGY

LI JUNFENG

JUNE 27, 2014

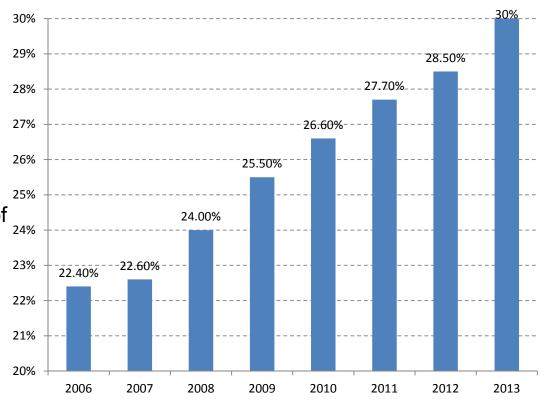
Chinese Renewable Energy Industries Association



#### Renewable Energy Market in China

- China's renewable energy market has experienced rapid growth due to continuously growing demand and effective policy support.
- In 2013, China's renewable power accumulated installed capacity reached 378GW, accounted for 30% of total power capacity.
- In 2013, electricity generated by renewables exceeded 1 trillion kwh, made up over 20% of total electric power generated from all sources.

### 2006-2013 China's renewable energy share of total power installed capacity

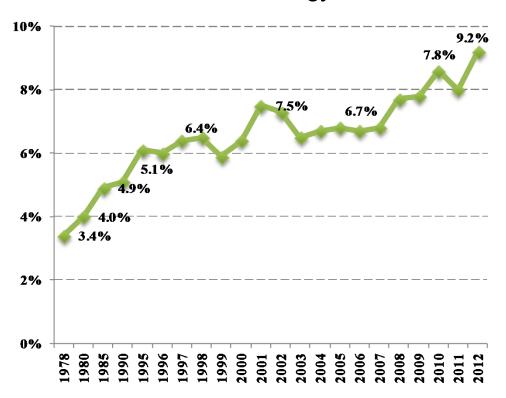




#### Renewable Energy Market in China

- In 2013, renewables made an estimated 9.3% of total primary energy consumption in China.
- In 2013, electric power generated from wind reached 140 billion kwh. From 2012 on, wind overtook nuclear and became China's 3rd largest energy source.

### 1978-2012 China's non-fossil energy share of total final energy use

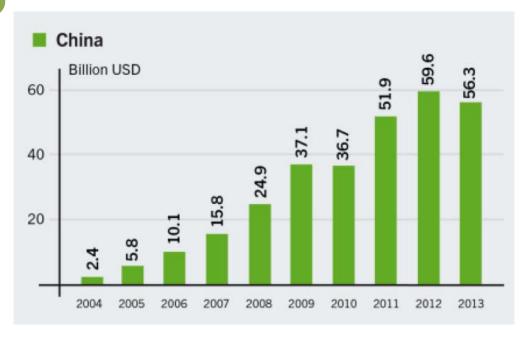




## Renewable Energy Investment in China

- China's total investment in renewables was USD 56.3 billion incl. R&D in 2013.
- Investment in renewables surpassed fossil fuel capacity additions for the first time.
- The decline in investment mainly comes from significant cost reductions of technologies.

### 2004-2013 China's New Investment in Renewable Energy



Source: REN21 GSR 2014

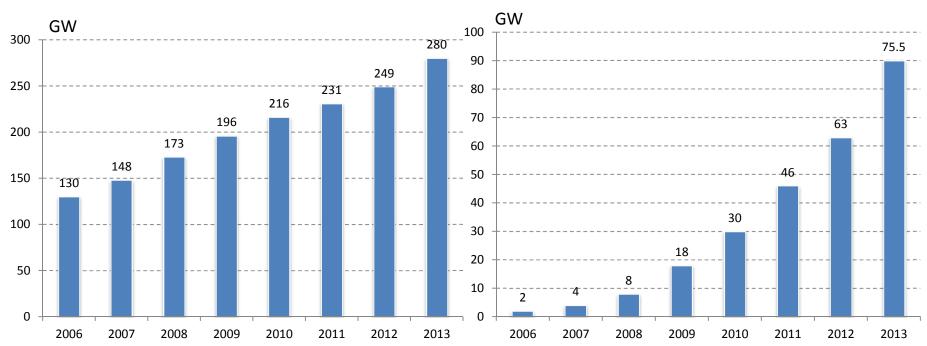


#### Renewable Energy Market in China

• The accumulated capacity of hydro, wind and solar pv as major renewable power sources are shown in the following charts.

#### 2006-2013 Hydro power accumulated capacity

#### 2006-2013 Wind power accumulated capacity

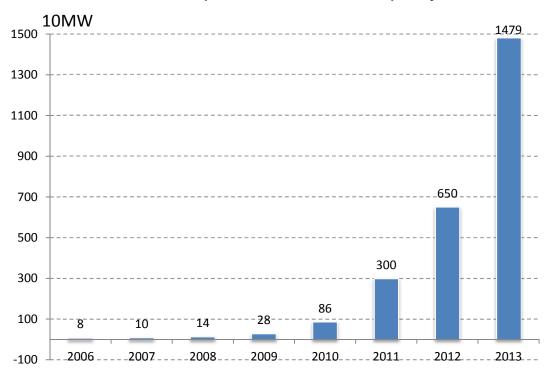




#### Renewable Energy Market in China

• The accumulated capacity of hydro, wind and solar pv as major renewable power sources are shown in the following charts.

2006-2013 PV power accumulated capacity





#### Renewable Energy Growth in China

Hydro

New installed capacity reached 30GW in 2013.

Wind

- New installed capacity reached 14GW in 2013.
- The average turbine's operational period increased 151 hours on 2012 to 2,080 hours, which is a new high since 2005.

Solar PV

 New installed capacity reached 11.3GW in 2013, including both large-scale and distributed power plants.

**CSP** 

 China's first 10MW solar thermal power Plant was connected to the grid in Qinghai province.



#### Renewable Energy Growth in China

#### Bio Energy

- Bio-power capacity reached 6.2 GW (excluding 2.3 GW waste-to-energy combustion) by 2013.
- The expansion of bio-power capacity in China is slowing due to limited availability of suitable biomass.

#### Solar Thermal

- 46.2 GW (up 3.3%) were added in 2013 for a total of 217
   GW.
- Solar water heaters cost far less over their lifetimes than do electric or gas water heaters in China, which makes it economically viable.



Policy Instruments: Chinese government has determined to optimize its energy mix with high share of renewables. A series of policy instruments have been taken into place to support such transition.

### Renewable Energy Surcharge

- 0.015 Yuan (0.25 U.S. cent) per kwh.
- The surcharge pays for the China Renewable Energy Development Fund, which goes to subsidies to developers of renewable-energy projects.

#### Wind

 Classified FiT rates in the range of CNY 0.51-0.61(\$0.08-0.10)/kWh for 4 areas.

#### Solar PV

- Large, transmission grid connected PV projects: Classified rates
   CNY0.90, 0.95, 1.00 (\$0.15-0.16)/kWh for 3 areas.
- Distributed PV projects: CNY0.42(\$0.07)/kWh generated, plus coal-fire
  power price which is around CNY0.20 0.36(\$0.03 0.06)/kWh if
  surplus electricity feeds back to the grid. (Further amendment for better
  incentive is under discussion)



#### Distribution grid connected PV project

Self-consumption (savings on electricity bill)

Premium FiT of CNY0.42(\$0.07) /kWh plus local electricity price

Sent to the grid (purchased by the grid company)

Premium FiT of CNY0.42(\$0.07) /kWh plus the local coal-fired power tariff

Self-consumption is encouraged

#### CHINA RENEWBLE ENERGY OUTLOOK



China's 12th Five-Year Plan (2011-2015): Non-fossil fuel is targeted to reach 11.4% of total primary energy consumption by 2015.

# Energy consumption

- 4 billion tce of national energy consumption
- 6.15 trillion kwhs electricity consumption
- 17% carbon intensity reduction
- 16% cut in energy intensity (energy consumption per capita)

#### Energy Transition

- 8% of electricity consumption annual growth
- Cap coal share under 65%, with no more than 3.9
   billion tons of production
- Non-fossil fuel share reaches 11.4%

#### CHINA RENEWBLE ENERGY OUTLOOK



China's 12th Five-Year Plan (2011-2015): Renewable Energy is targeted to reach 33% of total electric power capacity by 2015, hydro and wind still dominating

Hydro

• Installed capacity of 420GW, up from 211GW in 2010.

Wind

- Installed capacity of 100GW, with annual electricity generation over 190 billion kwh.
- 5GW off-shore

Solar

- PV Power: Installed capacity of 35GW, including both largescale and distributed power plants.
- CSP: Installed capacity of 1GW by 2015, 3 GW by 2020

Biomass

• 13GW installed capacity by 2015, with annual electricity generation over 7.8 billion kwh.

#### **CHINA RENEWBLE ENERGY OUTLOOK**



#### **Integrated Demonstration Project**

New energy cities (100)

- New energy makes over 3% of primary energy consumption, no less than 6% by 2015.
- At least 2 kinds of new energy have to be deployed

Green energy counties (200)

- Over100 green counties have been granted
- A subsidy of CNY 25 million per county

New energy micro-grid projects (30)

 An integration of rooftop PV power station, energy storage system, electric car charging station and distribution network

Distributed PV power generation demonstration area (18)

- 18 projects with the total capacity of 1.8GW
- Scheduled to complete in 2015



#### **Integrated Demonstration Project**

- According to the demonstration project plans, full use of local renewable energy sources like solar, wind, geothermal and biomass, is of great importance and defined as key performance indicator.
- With a series of renewable energy integrated demonstration projects, China shows strong will to kick out domestic market by encouraging local usage of renewbles.
- A focus transition from manufacturing to end use is taking place, according to which energy consumption structure would be dramatically changed.

### **THANK YOU**

LI JUNFENG

EMAIL: li-junfeng@163.com

TEL: +86 10 68781581

Chinese Renewable Energy Industries Association